VC.308



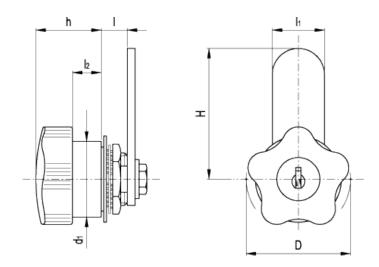
Latch-type knobs with lock





ELESA Original design







technical informations

Knob
High-resilience polypropylene based (PP) technopolymer. Resistant to solvents, oils, greases and other chemical agents.

Colour

Black, matte finish.

Stator and rotor

Zamac.

Incorporated lock

Stainless steel front plate. Movement of the knob at 90°.

Nut

Brass.

Spring washer

Zinc-plated steel.

Positioning washer

Zinc-plated steel, thickness 1.2 mm to be welded to the sheet of the door in case of thin thickness.

Closing lever

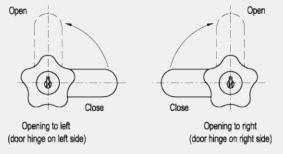
Zinc-plated steel.

Two keys

Nickel-plated brass, removable in two positions at 180° (locked or unlocked position).

Standard executions available

- D: opening to the right side
- S: opening to the left side
- VC.: lock with 400 different combinations. Each lock has a key with different combination.
- VC.U: lock with one combination. All locks have a key with the same combination.
- VC.M: lock with 160 different combinations and master-key. Each lock has a different combination and a key with different combination. Two master-keys, which open all of them, are supplied for every purchase order.
- VC.SS: without lock. The knob can be used for opening to the right or to left side without distinction.

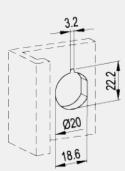


Accessories on request (For sufficient quantities)

Threaded extension to position the closing lever with I > 10 mm.



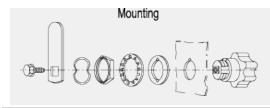
Drilling template for direct fitting



Positioning washer (standard accessory) to be welded to door (when this is too thin for direct fitting)

Ø 24 mm hole





Standard Elements		Main dimensions							Weight
Code	Description	D	h	d ₁	I ^{±0.5}	I ₁	12	Н	g
68101	VC.308/40-D	40	25	29	10	20	11	50	146
68102	VC.308/40-S	40	25	29	10	20	11	50	146
68103	VC.308/40-UD	40	25	29	10	20	11	50	146
68104	VC.308/40-US	40	25	29	10	20	11	50	146
68105	VC.308/40-MD	40	25	29	10	20	11	50	146
68106	VC.308/40-MS	40	25	29	10	20	11	50	145
68111	VC.308/40-SS	40	25	29	10	20	11	50	115



ELESA and GANTER models all rights reserved in accordance with the law. Always mention the source when reproducing our drawings.

STANDARD MACHINE ELEMENTS WORLDWIDE